



Heavy Duty All-In-One Door Closer













Included Patented Universal Mounting Plate

Allows for easy replacement of most broken or defective closers in the market (Corbin Russwin, LCN, Norton, TELL, and more!)

Save time and your door's fire rating by replacing a broken closer without drilling new holes!

Pros prefer universal mounting options that simplify installation and save money. The All-In-One Closer saves 40-60% over the competition and is perfect for:

- Maintenance and Repair Organizations
- Commercial
- Multifamily
- Government
- Medical Facilities
- Churches and Community Centers
- Small Business Owners



(U.S. Pat. No. 7,698,796)

Pre-drilled holes match hole patterns of most closers in the market!



Scan to see how it works!







Details and Specifications

TRAFFIC AND DUTY

TRAFFIC Light Medium Heavy Industrial DUTY Light Medium Heavy Industrial

MOUNTING







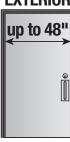
DOOR WIDTHS

Non-Handed/Reversible

INTERIOR



EXTERIOR



FINISH OPTIONS



Manufacturer SKU: BC4061 Lowe's Item#: 3625636



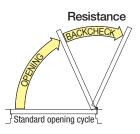
Manufacturer SKU: BC4062 Lowe's Item#: 5194965

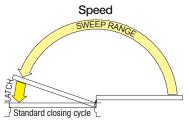


Manufacturer SKU: BC4063 Lowe's Item#: 5298797

SIZING AND ADJUSTABILITY

- Sizing: 1–6
 - Adjustable:
 - ➤ Sweep
 - ➤ Latch
 - ➤ Backcheck





CERTIFICATIONS AND COMPLIANCE



ANSI/BHMA 156.3 Grade 1



ADA compliant



UL Listed 3 hour fire rated

INCLUDED

- Closer body
- Decorative cover
- Patented Universal Mounting Plate
- Closer Arm
- Mounting Hardware
- Instructions



